



TD Asset Management Inc. (TDAM)

TD Global Tactical Monthly Income Fund - Advisor Series

July 25, 202

This document contains key information you should know about TD Global Tactical Monthly Income Fund. You can find more detailed information in the fund's simplified prospectus. Ask your representative for a copy, contact TDAM at 1-800-588-8054 or tdadvisor@td.com or visit www.td.com/ca/en/asset-management.

Before you invest in any fund, consider how the fund would work with your other investments and your tolerance for risk.

Quick fact	ts						
		ISC	DSC	LSC	LSC2	Fund manager	TD Asset Management Inc.
Fund code	(C\$) (US\$)	TDB2601 TDB2616	TDB2602 N/A	TDB2603 N/A	TDB2604 N/A	Portfolio manager	TD Asset Management Inc.
Date series star	, ,	1002010	IN/A		er 12, 2012	Distributions	On or about each month end
Total value of the fund on May 31, 2024		\$1,818,752,672		Minimum investment	\$500 initial; no minimum subsequent investment		
Management expense ratio (MER)				2.12%			

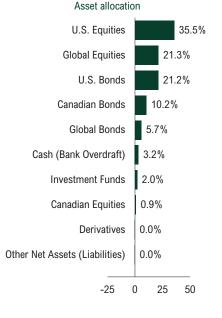
What does the fund invest in?

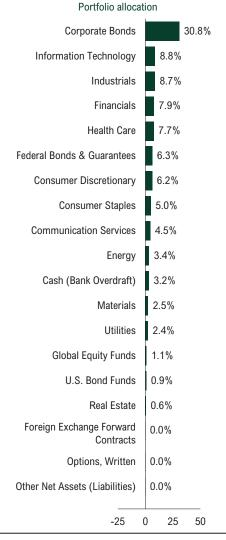
The fund seeks to earn income and capital appreciation by investing primarily in, or gaining exposure to, income-producing securities of issuers from anywhere in the world. This may include government and corporate bonds, dividend-paying stocks, exchange-traded funds and real estate investment trusts. The fund may shift its investments between these asset classes at any time. The fund may also use derivatives to gain exposure to such securities.

The charts below give you a snapshot of the fund's investments on May 31, 2024. The fund's investments will change.

Top 10 investments (May 31, 2024) 1. Cash (Bank Overdraft) 3.2% Asset allocation









TD Global Tactical Monthly Income Fund - Advisor Series

How risky is it?

The value of the fund can go down as well as up. You could lose money.

One way to gauge risk is to look at how much a fund's returns change over time. This is called "volatility".

In general, funds with higher volatility will have returns that change more over time. They typically have a greater chance of losing money and may have a greater chance of higher returns. Funds with lower volatility tend to have returns that change less over time. They typically have lower returns and may have a lower chance of losing money.

Risk rating

TDAM has rated the volatility of this fund as low to medium.

This rating is based on how much the fund's returns have changed from year to year. It doesn't tell you how volatile the fund will be in the future. The rating can change over time. A fund with a low risk rating can still lose money.

Low	Low to Medium	Medium	Medium to High	High
-----	------------------	--------	-------------------	------

For more information about the risk rating and specific risks that can affect the fund's returns, see the sections entitled "What are the risks of investing in the Fund?" and "Who should invest in the Fund?" in the fund's simplified prospectus.

No guarantees

Like most mutual funds, this fund is not guaranteed or insured. You may not get back the amount of money you invest.

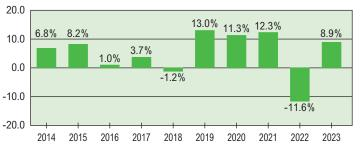
How has the fund performed?

This section tells you how Advisor Series securities of the fund performed over the past 10 years. Returns are after expenses have been deducted. These expenses reduce the fund's returns.

Year-by-year returns

This chart shows how Advisor Series securities of the fund performed in each of the past 10 completed calendar years. The fund dropped in value in 2 of the 10 years.

The range of returns and change from year to year can help you assess how risky the fund has been in the past. It does not tell you how the fund will perform in the future.



Best and worst 3-month returns

This table shows the best and worst returns for Advisor Series securities of the fund in a 3-month period over the past 10 years. The best and worst 3-month returns could be higher or lower in the future. Consider how much of a loss you could afford to take in a short period of time.

	Return	3 months ending	If you invested \$1,000 at the beginning of the period
Best return	9.8%	January 31, 2024	Your investment would rise to \$1,098.
Worst return	-10.2%	June 30, 2022	Your investment would drop to \$898.

Average return

As of May 31, 2024, the annual compounded return of Advisor Series securities of the fund was 5.3% over the past 10 years. If you had invested \$1,000 in Advisor Series securities of the fund 10 years ago, your investment would now be worth \$1,677.

Who is this fund for?

This fund may be suitable for investors who:

- are investing for the medium to long-term
- are seeking a regular monthly distribution that may include a return of capital
- · are seeking income with a moderate degree of capital growth
- · can handle changes in the value of their investment

A word about tax

In general, you'll have to pay income tax on any money you make on a fund. How much you pay and/or when you pay depends on the tax laws where you live, the type of distributions made by the fund and whether or not you hold the fund in a registered plan such as a Registered Retirement Savings Plan or a Tax-Free Savings Account.

Keep in mind that if you hold your fund in a non-registered account, you must include taxable fund distributions in your taxable income, whether you get them in cash or have them reinvested.

How much does it cost?

The following tables show the fees and expenses you could pay to buy, own and sell Advisor Series securities of the fund. The fees and expenses – including any commissions – can vary among series of a fund and among funds. Higher commissions can influence representatives to recommend one investment over another. Ask about other funds and investments that may be suitable for you at a lower cost.



TD Global Tactical Monthly Income Fund - Advisor Series

1 Sales charges

This series of the fund is available to new investors with the front-end load sales charge option only. If you are an existing investor, you may switch or convert to the back-end load, low-load and low-load-2 sales charge options of this series of the fund if the fund securities you are switching or converting from are held in the same sales charge option.

Sales charge	What yo	u pay	How it works	
option	In percent (%)	In dollars (\$)		
Front-end load option (ISC)	0% to 5% of the amount you buy	\$0 to \$50 on every \$1,000 you buy.	You and your representative decide on the rate. The sales charge is deducted from the amount you buy. It goes to your representative's firm as a commission.	
Back-end load option (DSC)	If you sell: within 1 year of buying 5.5% within 2 years of buying 5.0% within 3 years of buying 4.5% within 4 years of buying 4.0% within 5 years of buying 3.0% within 6 years of buying 1.5% after 6 years 0.0%	\$0 to \$55 on every \$1,000 of the original purchase amount you sell.	You will pay a redemption fee if you sell securities within 6 years of buying them. Any redemption fee you pay is deducted from your redemption proceeds. It is a percentage of the original cost of your securities and is paid to TDAM. You can sell up to 10% of your securities each year without paying a redemption fee. You can switch your securities to the same purchase option of another fund without paying a redemption fee.	
Low-load option (LSC)	If you sell: within 1 year of buying 2.0% within 2 years of buying 2.0% after 2 years 0.0%	\$0 to \$20 on every \$1,000 of the original purchase amount you sell.	You will pay a redemption fee if you sell securities within 2 years of buying them. Any redemption fee you pay is deducted from your redemption proceeds. It is a percentage of the original cost of your securities and is paid to TDAM. You can sell up to 10% of your securities each year without paying a redemption fee. You can switch your securities to the same purchase option of another fund without paying a redemption fee.	
Low-load-2 option (LSC2)	If you sell: within 1 year of buying 3.5% within 2 years of buying 3.0% within 3 years of buying 2.0% within 4 years of buying 1.0% after 4 years 0.0%	\$0 to \$35 on every \$1,000 of the original purchase amount you sell.	You will pay a redemption fee if you sell securities within 4 years of buying them. Any redemption fee you pay is deducted from your redemption proceeds. It is a percentage of the original cost of your securities and is paid to TDAM. You can sell up to 10% of your securities each year without paying a redemption fee. You can switch your securities to the same purchase option of another fund without paying a redemption fee.	

2 Fund expenses

You don't pay these expenses directly. They affect you because they reduce the fund's returns.

As of December 31, 2023, the fund's expenses were 2.21% of its average value. This equals \$22.10 for every \$1,000 invested.

Annual rate (as a % of the fund's value)

Management expense ratio (MER)

This is the total of the fund's management fee (which includes the trailing commission), administration fee and any expenses, costs or fees incurred by the fund which are not paid for by the manager.

2.12%

Trading expense ratio (TER)

These are the fund's trading costs.

0.09%

Fund expenses 2.21%



TD Global Tactical Monthly Income Fund – Advisor Series

More about the trailing commission

The trailing commission is an ongoing commission. It is paid for as long as you own the fund. It is for the services and advice that your representative and their firm provide to you.

TDAM pays the trailing commission to your representative's firm. It is paid from the fund's management fee and is based on the value of your investment. The rate depends on the sales charge option you choose.

Sales charge option	Amount of trailing commission				
	In percent (%)	In dollars (\$)			
Front-end load option (ISC)	0.00% to 1.00% of the value of your investment each year.	\$0.00 to \$10.00 each year for every \$1,000 invested.			
Back-end load option (DSC)	0.00% to 0.50% of the value of your investment each year.	\$0.00 to \$5.00 each year for every \$1,000 invested.			
Low-load option (LSC)	0.00% to 1.00% of the value of your investment each year.	\$0.00 to \$10.00 each year for every \$1,000 invested.			
Low-load-2 option (LSC2)	0.00% to 0.50% of the value of your investment each year. After four years, the maximum rate may increase to 1.00%.	\$0.00 to \$5.00 each year for every \$1,000 invested. After four years, the maximum amount may increase to \$10.00.			

3 Other fees

You may have to pay other fees when you buy, hold, sell or switch securities of the fund.

Other fees	What you pay
Short-term trading fee	Up to 2% of the purchase cost of the securities if you redeem them or switch them to another fund within 7 days of purchasing them. This fee goes to the fund.

What if I change my mind?

Under securities law in some provinces and territories, you have the right to:

- withdraw from an agreement to buy mutual fund securities within two business days after you receive a simplified prospectus or fund facts document, or
- cancel your purchase within 48 hours after you receive confirmation of your purchase.

In some provinces and territories, you also have the right to cancel a purchase, or in some jurisdictions, claim damages, if the simplified prospectus, annual information form, fund facts document or financial statements contain a misrepresentation. You must act within the time limit set by the securities law in your province or territory.

For more information, see the securities law of your province or territory or ask a lawyer.

For more information

Contact TDAM or your representative for a copy of the fund's simplified prospectus and other disclosure documents. These documents and the fund facts make up the fund's legal documents.

TD Asset Management Inc. 1-800-588-8054
P.O. Box 100 tdadvisor@td.com

66 Wellington Street West www.td.com/ca/en/asset-management

TD Bank Tower

Toronto-Dominion Centre

Toronto, Ontario

M5K 1G8

To learn more about investing in mutual funds, see the brochure **Understanding mutual funds**, which is available on the website of the Canadian Securities Administrators at **www.securities-administrators.ca**.

This series of the fund can be purchased in either Canadian or U.S. dollars. Performance data for this series is expressed in Canadian dollars.

[®]The TD logo and other TD trademarks are the property of The Toronto-Dominion Bank or its subsidiaries.